

COUNTY OF SAN BERNARDINO IMPROVEMENT AREA NO. 1 OF COMMUNITY FACILITIES DISTRICT NO. 2006-1 (LYTLE CREEK NORTH)

April 26, 2012

Public Finance Facilities Planning Urban Economics

Newport Beach

Fresno Riverside San Francisco Chicago Dallas

ADMINISTRATION REPORT FISCAL YEAR 2012-2013

COUNTY OF SAN BERNARDINO IMPROVEMENT AREA NO. 1 OF COMMUNITY FACILITIES DISTRICT NO. 2006-1 (LYTLE CREEK NORTH)

Prepared for

COUNTY OF SAN BERNARDINO 157 W. Fifth Street San Bernardino, California 92371

Prepared by

DAVID TAUSSIG & ASSOCIATES, INC. 5000 Birch Street, Suite 6000 Newport Beach, California 92660 (949) 955-1500

Table of Contents

| <u>Sect</u> | tion | Page |
|-------------|--|------------------|
| | | |
| I. | Introduction | 1 |
| II. | Special Tax Classifications and Development Update | 2 |
| | Special Tax Classifications | 2 |
| | Development Update | |
| III. | Sources and Uses of Funds | 4 |
| IV. | Fiscal Year 2011-2012 Special Tax Levy | 5 |
| V. | Fiscal Year 2012-2013 Special Tax Requirement | 6 |
| VI. | Method of Apportionment | 8 |
| | Maximum Special Tax Rates | |
| | Apportionment of Special Taxes | |
| EXH | HIBITS | |
| Exhi | ibit A: Boundary Map | |
| | ibit B: Summary of Transactions to Funds and Accounts from 4/1/26 ibit C: Special Tax Roll Fiscal Year 2012-2013 | 011 to 3/31/2012 |

I. Introduction

This report presents the findings of the research and financial analysis performed by David Taussig & Associates, Inc. to determine the special tax requirement for Improvement Area No. 1 ("IA No. 1") of Community Facilities District No. 2006-1 (Lytle Creek North) ("CFD No. 2006-1") of the County of San Bernardino ("the County") for fiscal year 2012-2013.

CFD No. 2006-1 is a legally constituted governmental entity established under the Mello-Roos Community Facilities Act of 1982, (the "Act") as amended. The Act provides an alternative method for the financing of certain public facilities and services. Specifically, IA No. 1 of CFD No. 2006-1 is authorized to issue up to \$28,000,000 in bonds. IA No. 1 issued \$7,130,000 in bonds in November 2010 to finance certain street, water, sewer, storm drain, flood control, and park and recreational improvements (the "Bonds"). Additional bonds are expected to be issued as development proceeds within IA No. 1. A map showing the property in IA No. 1 is included in Exhibit A.

In calculating the special tax liability for fiscal year 2012-2013, this report examines the financial obligations of the current fiscal year and analyzes the level of development within IA No. 1.

This report is organized into the following sections:

Section II

Section II provides an update of the development activity occurring within IA No. 1.

Section III

Section III examines the financial activity in the funds and accounts established pursuant to the bond indenture dated November 1, 2010, between IA No. 1 of CFD No. 2006-1 and the trustee. A year-to-date summary illustrating all disbursements, special tax receipts and interest earnings of the Bonds is provided.

Section IV

Section IV analyzes the previous year's special tax levy.

Section V

Section V determines the financial obligations of IA No. 1 for fiscal year 2012-2013.

Section VI

Section VI reviews the methodology used to apportion the special tax requirement to Developed Property and Undeveloped Property. A table of the 2012-2013 special tax rates for Developed Property and Undeveloped Property is included.

II. Special Tax Classifications and Development Update

Special Tax Classifications

The methodology employed to calculate and apportion the special tax is contained in a document entitled the Rate and Method of Apportionment. The Rate and Method of Apportionment defines two primary categories of property, namely "Developed Property" and "Undeveloped Property". For both Zone A and Zone B of IA No. 1, the category of Developed Property is in turn divided into five separate special tax classifications which vary with dwelling unit size for residential development and acreage for non-residential development.

Developed Property is distinguished from Undeveloped Property by the issuance of a building permit. Specifically, property for which a building permit was issued between January 2, 2006 and March 1 of the prior Fiscal Year will be classified as Developed Property in the following fiscal year. For example, all property in IA No. 1 for which a building permit was issued between January 2, 2006 and March 1, 2012, will be classified as Developed Property in fiscal year 2012-2013.

Development Update

Review of the County of San Bernardino's building permit records indicate that between January 2, 2006 and March 1, 2012 building permits for 280 units of residential property in Zone A and 105 units of residential property in Zone B had been issued within IA No. 1. A total of 27.08 acres in IA No. 1 are considered Undeveloped Property. The table below indicates the current amount of Developed Property and Undeveloped Property within IA No. 1.

Improvement Area No. 1 Cumulative Developed Property and Undeveloped Property

Zone A

| Land Use Class | Description | Residential Floor Area | Number of Units/Acres |
|----------------------|--------------------------|------------------------|--------------------------|
| 1 | Residential Property | > 2,500 s.f. | 44 units |
| 2 | Residential Property | 2,350 – 2,500 s.f. | 52 units |
| 3 | Residential Property | 2,175 – 2,349 s.f. | 86 units |
| 4 | Residential Property | 2,050 – 2,174 s.f. | 60 units |
| 5 | Residential Property | < 2,050 s.f. | 38 units |
| 6 | Non-Residential Property | NA | 0 acres |
| NA | Undeveloped Property | NA | 1.33 acres |

Zone B

| Land Use Class | Description | Residential Floor Area | Number of Units/Acres |
|----------------------|--------------------------|------------------------|--------------------------|
| 1 | Residential Property | > 3,700 s.f. | 11 units |
| 2 | Residential Property | 3,450 – 3,700 s.f. | 0 units |
| 3 | Residential Property | 3,200 – 3,449 s.f. | 22 units |
| 4 | Residential Property | 3,000 – 3,199 s.f. | 13 units |
| 5 | Residential Property | < 3,000 s.f. | 59 units |
| 6 | Non-Residential Property | NA | 0 acres |
| NA | Undeveloped Property | NA | 25.75 acres |

III. Sources and Uses of Funds

IA No. 1 Series 2010's sources of funds from April 2011 through March 31, 2012 totaled \$1,412,570. This consisted of \$1,411,631 in special tax receipts and \$939 in investment earnings.

Total uses of funds for the time period mentioned above totaled \$536,288. Interest and principal payments on the bonds equaled \$356,288 and \$130,000, respectively. Payments for professional services incurred by IA No. 1 equaled \$50,000.

A more detailed analysis of all transactions within the Series 2010 funds and accounts for the time period mentioned above is included as Exhibit B.

As of March 31, 2012, the various funds and accounts established for the Bonds had the following balances:

| Special Tax Fund | \$1,032,511 |
|---------------------------------|---------------|
| Redemption Fund [1] | \$502,213 |
| Interest Account | \$6 |
| Principal Account | \$0 |
| Reserve Account | \$485,209 [2] |
| Administrative Expenses Account | \$10,013 |
| Costs of Issuance | \$20,388 |
| County Facilities Account | \$0 |

^[1] Fund is held by the County of San Bernardino. DTA has no statements on file. Balance as of April 17, 2012 provided by County.

^[2] The current Reserve Requirement is equal to \$484,706.26.

IV. Fiscal Year 2011-2012 Special Tax Levy

The total special tax levy for fiscal year 2011-2012 equaled \$608,691. As of April 26, 2012, \$602,750 in special taxes due for fiscal year 2011-2012 had been collected by the County, resulting in a delinquency rate of approximately 1.02%. Of the 359 parcels that were subject to the special tax, five failed to pay some or all of their 2011-12 special taxes in a timely manner.

V. Fiscal Year 2012-2013 Special Tax Requirement

The Assigned Special Tax can be levied on Developed Property to pay for debt service on the Bonds, the direct construction or acquisition of facilities eligible to be financed by IA No. 1, and annual administrative expenses as provided for by the RMA for IA No. 1. At the time of the issuance of the Bonds, the County determined that it would levy special taxes on Developed Property at 53.03% of the Assigned Special Tax so long as that amount generates sufficient revenues to pay for debt service on the Bonds and administrative expenses. Any additional special tax revenues will be used to pay directly for facilities. For fiscal year 2012-2013, the special tax requirement for IA No. 1 is equal to \$651,277 and is calculated as follows:

County of San Bernardino Improvement Area No. 1 of Community Facilities District No. 2006-1 (Lytle Creek North) Fiscal Year 2012-2013 Special Tax Requirement

| Fund Balances as of March 31, 2012 | | \$1,644,853 |
|--|---------------|---------------|
| Special Tax Fund | \$1,032,511 | . , , |
| County-Held Redemption Fund [1] | \$502,213 | |
| Administrative Expense Account | \$10,013 | |
| Surplus Monies in the Reserve Fund | \$503 | |
| Estimated 2nd Installment FY 2011-2012 Taxes [2] | \$99,613 | |
| Remaining Fiscal Year 2011-2012 Obligations | | (\$1,644,853) |
| Interest Due September 1, 2012 | (\$177,656) | |
| Principal Due September 1, 2012 | (\$125,000) | |
| Administrative Expenses | (\$50,000) | |
| Pay-As-You-Go Funds [3] | (\$1,292,196) | |
| Fiscal Year 2011-2012 Surplus / (Draw on Reserve Fund) | | \$0 |
| Fiscal Year 2012-2013 Obligations | | (\$651,277) |
| Interest Due March 1, 2013 | (\$176,406) | |
| Interest Due September 1, 2013 | (\$176,406) | |
| Principal Due September 1, 2013 | (\$130,000) | |
| Administrative Expenses | (\$50,000) | |
| Pay-As-You-Go Funds | (\$118,465) | |
| Fiscal Year 2012-2013 Special Tax Requirement | | \$651,277 |

^[1] As of April 17, 2012 per County.

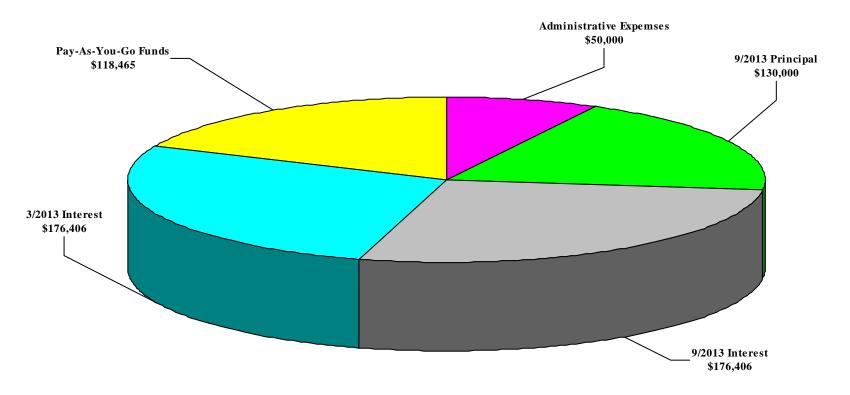
The components of the fiscal year 2012-2013 special tax requirements are shown graphically on the following page.

^[2] Based on amount not yet apportioned for the 2nd installment of fiscal year 2011-2012 less delinquent special taxes in the amount of \$7,134.63 as of April 16, 2012.

^[3] Includes FY 2011-12 and prior year special taxes to be used toward the direct acquisition and/or construction of public facilities.

County of San Bernardino
IA No. 1 of Community Facilities District No. 2006-1
(Lytle Creek North)

Fiscal Year 2012-2013 Special Tax Levy



Total Special Tax Requirement = \$651,277

VI. Method of Apportionment

Maximum Special Tax Rates

The amount of special taxes that IA No. 1 may levy is strictly limited by the maximum rates set forth in Section C of the Rate and Method of Apportionment.¹

The fiscal year 2012-2013 maximum special tax rates for Developed property are shown in the tables on the following page. The maximum special tax rates do not escalate.

Apportionment of Special Taxes

The special tax that is apportioned to each parcel is determined through the application of Section D of the Rate and Method of Apportionment. The Board of Supervisors shall first determine the Special Tax Requirement. Section D apportions the special tax requirement in four steps that prioritize the order in which Developed Property and Undeveloped Property are taxed.

The first step states that the special tax shall be levied against each parcel of Developed Property at up to 100% of the applicable Assigned Special Tax until the amount of the Special Taxes equals the Special Tax Requirement. If the special taxes raised pursuant to the first step are less than the special tax requirement, then the second step is applied. The second step states that the special tax shall be levied against each parcel of Undeveloped Property at up to 100 percent of the maximum special tax for Undeveloped Property.

The third and fourth steps are designed to accommodate changes in land use and are intended to be used only as a last resort. Since actual land uses have not substantially deviated from the original projections, these steps are not necessary.

Application of the first step generates special tax revenues of \$1,875,793 from Developed Property which is more than sufficient to meet all of the obligations for IA No. 1 as outlined in Section IV. As stated earlier, the County has decided to limit the fiscal year 2012-2013 special tax levy to 53.03% of the Assigned Special Tax which generates an amount equal to the fiscal year 2012-2013 Special Tax Requirement of \$651,277.

The fiscal year 2012-2013 maximum and actual special tax rates are shown for Developed Property in the following table. The Special Tax Roll, which lists the actual special tax levied against each parcel, is shown in Exhibit C.

Technically, Section C states that the maximum special tax for a parcel of Developed Property is equal to the greater of (i) the "Backup Special Tax" or (ii) the Assigned Special Tax. The Backup Special Tax was established for the contingency of a shortfall in revenues resulting from significant changes in development densities. The contingency for which the Backup Special Tax was established does not exist and hence, all discussion of maximum tax rates for Developed Property focuses on the Assigned Special Tax.

County of San Bernardino Fiscal Year 2012-2013 Maximum Special Taxes Improvement Area No. 1

Zone A

| Land Use Class | Description | Residential Floor Area | Maximum Special Tax | FY 2012-2013 Actual Special Tax |
|----------------------|--------------------------|------------------------|----------------------|------------------------------------|
| 1 | Residential Property | > 2,500 s.f. | \$3,156.00 per unit | \$1,673.63 per unit |
| 2 | Residential Property | 2,350 – 2,500 s.f. | \$3,113.00 per unit | \$1,650.82 per unit |
| 3 | Residential Property | 2,175 – 2,349 s.f. | \$3,004.00 per unit | \$1,593.02 per unit |
| 4 | Residential Property | 2,050 – 2,174 s.f. | \$2,972.00 per unit | \$1,576.05 per unit |
| 5 | Residential Property | < 2,050 s.f. | \$2,901.00 per unit | \$1,538.40 per unit |
| 6 | Non-Residential Property | NA | \$26,775.00 per Acre | \$0.00 per acre |

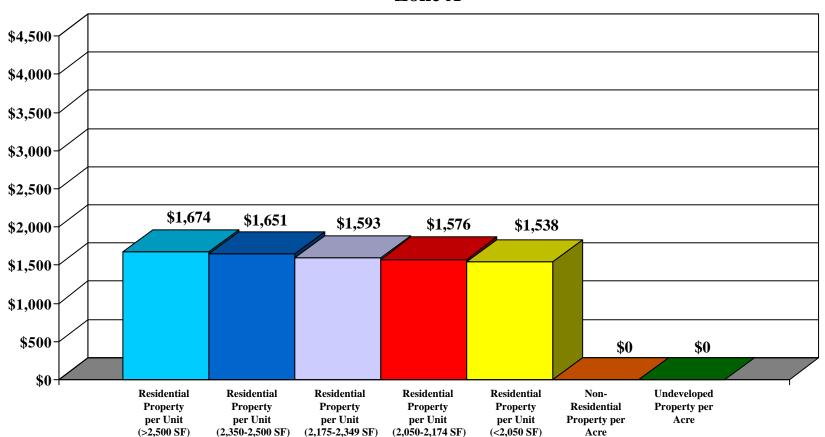
Zone B

| Land Use Class | Description | Residential Floor Area | Maximum Special Tax | FY 2012-2013 Actual Special Tax |
|----------------------|--------------------------|------------------------|----------------------|------------------------------------|
| 1 | Residential Property | > 3,700 s.f. | \$4,028.00 per unit | \$2,136.05 per unit |
| 2 | Residential Property | 3,450 – 3,700 s.f. | \$3,872.00 per unit | \$0.00 per unit |
| 3 | Residential Property | 3,200 – 3,449 s.f. | \$3,804.00 per unit | \$2,017.26 per unit |
| 4 | Residential Property | 3,000 – 3,199 s.f. | \$3,615.00 per unit | \$1,917.03 per unit |
| 5 | Residential Property | < 3,000 s.f. | \$3,483.00 per unit | \$1,847.03 per unit |
| 6 | Non-Residential Property | NA | \$22,890.00 per Acre | \$0.00 per acre |

 $C: \label{localization} C: \label{localization} LA1_ADM.doc$

County of San Bernardino
IA No. 1 of Community Facilities District No. 2006-1
(Lytle Creek North)

Fiscal Year 2012-2013 Actual Special Tax Levy Zone A



County of San Bernardino
IA No. 1 of Community Facilities District No. 2006-1
(Lytle Creek North)

Fiscal Year 2012-2013 Actual Special Tax Levy Zone B

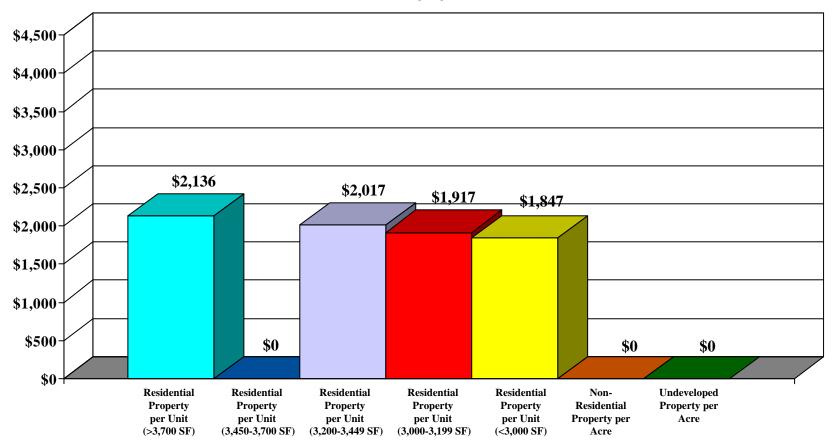


EXHIBIT A

County of San Bernardino Improvement Area No. 1 of Community Facilities District No. 2006-1

Boundary Map

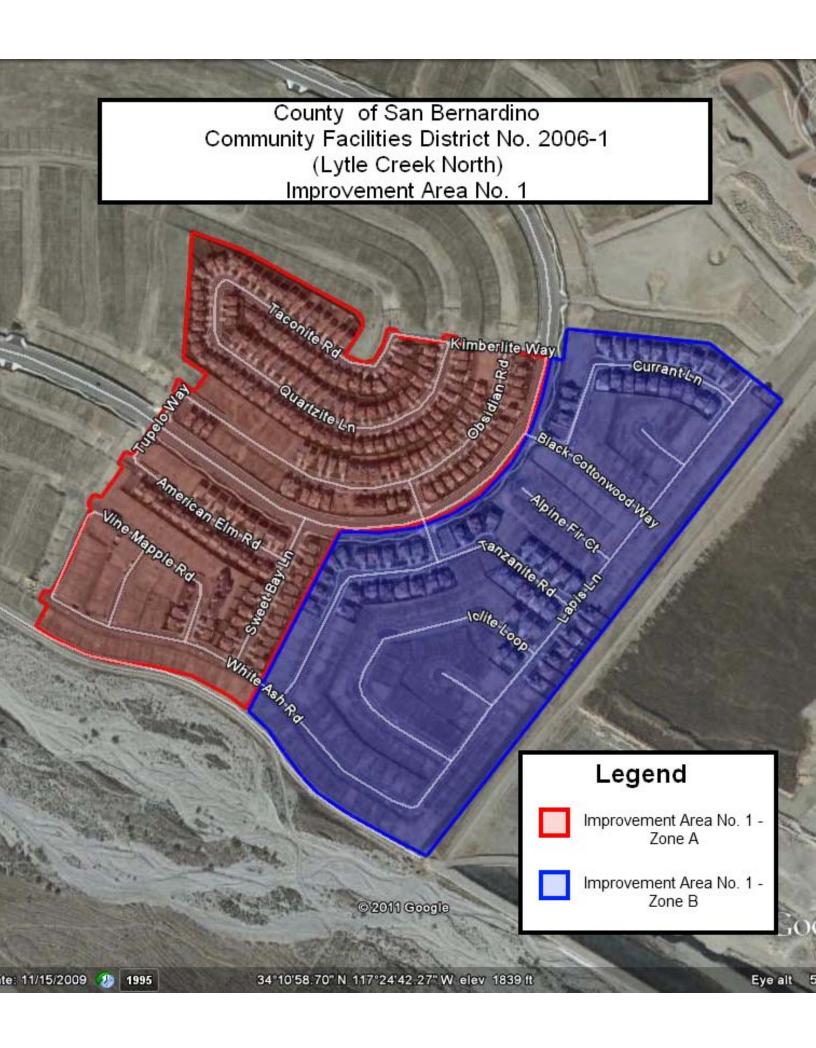


EXHIBIT B

County of San Bernardino Improvement Area No. 1 of Community Facilities District No. 2006-1

Summary of Transactions to Fund and Accounts Series 2010

COUNTY OF SAN BERNARDINO IMPROVEMENT AREA NO. 1 OF COMMUNITY FACILITIES DISTRICT NO. 2006-1 (LYTLE CREEK NORTH) SPECIAL TAX BONDS, SERIES 2010 4/1/2011 Through 3/31/2012

| | SPECIAL TAX FUND | INTEREST ACCOUNT | PRINCIPAL ACCOUNT | RESERVE FUND | ADMIN EXPENSE FUND | COST OF ISSUANCE FUND | COUNTY FACILITIES ACCOUNT | TOTAL |
|---|--|---|---|---|---|---|---|--|
| BEGINNING BALANCE | \$156,600 | \$2 | \$0 | \$484,863 | \$10,006 | \$17,215 | \$3,160 | \$671,846 |
| SOURCES OF FUNDS BOND PROCEEDS SPECIAL TAX RECEIPTS INVESTMENT AGREEMENT EARNINGS OTHER INVESTMENT EARNINGS MISCELLANEOUS TOTAL SOURCES | \$0 \$1,411,631 \$0 \$567 \$0 \$1,412,198 | \$0 \$0 \$0 \$4 <u>\$0</u> \$4 | \$0 \$0 \$0 \$0 \$0 \$0 | \$0 \$0 \$0 \$346 <u>\$0</u> \$346 | \$0 \$0 \$0 \$7 <u>\$0</u> \$7 | \$0 \$0 \$0 \$8 <u>\$0</u> \$8 | \$0 \$0 \$0 \$7 <u>\$0</u> \$7 | \$0 \$1,411,631 \$0 \$939 <u>\$0</u> \$1,412,570 |
| USES OF FUNDS INTEREST PAYMENTS PRINCIPAL PAYMENTS PUBLIC FACILITIES PROFESSIONAL SERVICES MISCELLANEOUS TOTAL USES | \$0 \$0 \$0 \$0 \$0 \$0 | (\$356,288) \$0 \$0 \$0 \$0 \$0 (\$356,288) | \$0 (\$130,000) \$0 \$0 <u>\$0</u> (\$130,000) | \$0 \$0 \$0 \$0 <u>\$0</u> \$0 | \$0 \$0 \$0 (\$50,000) <u>\$0</u> (\$50,000) | \$0 \$0 \$0 \$0 \$0 \$0 | \$0 \$0 \$0 \$0 \$0 \$0 | (\$356,288) (\$130,000) \$0 (\$50,000) <u>\$0</u> (\$536,288) |
| TRANSFERS | (\$536,288) | \$356,288 | \$130,000 | \$0 | \$50,000 | \$3,167 | (\$3,167) | \$0 |
| ENDING BALANCE | \$1,032,511 | \$6 | \$0 | \$485,209 | \$10,013 | \$20,390 | \$0 | \$1,548,129 |

RESERVE REQUIREMENT = \$484,706.26

PRINTED: 26/04/12 15:30

PAGE:1

COUNTY OF SAN BERNARDINO IMPROVEMENT AREA NO. 1 OF COMMUNITY FACILITIES DISTRICT NO. 2006-1 (LYTLE CREEK NORTH) SPECIAL TAX BONDS, SERIES 2010 April 2011

| | SPECIAL TAX FUND | INTEREST ACCOUNT | PRINCIPAL ACCOUNT | RESERVE FUND | ADMIN EXPENSE FUND | WATER DISTRICT FACILITIES ACCOUNT | COUNTY FACILITIES ACCOUNT | TOTAL |
|---|---|---|--|---|---|---|---|--|
| BEGINNING BALANCE | \$156,600 | \$2 | \$0 | \$484,863 | \$10,006 | \$17,215 | \$3,160 | \$671,846 |
| SOURCES OF FUNDS BOND PROCEEDS SPECIAL TAX RECEIPTS INVESTMENT AGREEMENT EARNINGS OTHER INVESTMENT EARNINGS MISCELLANEOUS TOTAL SOURCES | \$0 \$0 \$0 \$13 <u>\$0</u> \$13 | \$0 \$0 \$0 \$0 <u>\$0</u> \$0 | \$0 \$0 \$0 \$0 \$0 \$0 | \$0 \$0 \$0 \$82 <u>\$0</u> \$82 | \$0 \$0 \$0 \$2 <u>\$0</u> \$2 | \$0 \$0 \$0 \$3 <u>\$0</u> \$3 | \$0 \$0 \$0 \$1 <u>\$0</u> \$1 | \$0 \$0 \$0 \$100 \$100 |
| USES OF FUNDS INTEREST PAYMENTS PRINCIPAL PAYMENTS PUBLIC FACILITIES PROFESSIONAL SERVICES MISCELLANEOUS TOTAL USES | \$0 \$0 \$0 \$0 \$0 \$0 | \$0 \$0 \$0 \$0 <u>\$0</u> \$0 | \$0 \$0 \$0 \$0 \$0 \$0 | \$0 \$0 \$0 \$0 \$0 \$0 | \$0 \$0 \$0 \$0 \$0 | \$0 \$0 \$0 \$0 \$0 \$0 | \$0 \$0 \$0 \$0 \$0 \$0 | \$0 \$0 \$0 \$0 \$0 \$0 |
| TRANSFERS | \$0 | \$0 | \$0 | \$0 | \$0 | \$0 | \$0 | \$0 |
| ENDING BALANCE | \$156,613 | \$2 | \$0 | \$484,945 | \$10,007 | \$17,218 | \$3,161 | \$671,947 |

RESERVE REQUIREMENT = \$484,706.26

COUNTY OF SAN BERNARDINO IMPROVEMENT AREA NO. 1 OF COMMUNITY FACILITIES DISTRICT NO. 2006-1 (LYTLE CREEK NORTH) SPECIAL TAX BONDS, SERIES 2010 May 2011

| | SPECIAL TAX FUND | INTEREST ACCOUNT | PRINCIPAL ACCOUNT | RESERVE FUND | ADMIN EXPENSE FUND | WATER DISTRICT FACILITIES ACCOUNT | COUNTY FACILITIES ACCOUNT | TOTAL |
|---|--|---|--|---|---|---|---|---|
| BEGINNING BALANCE | \$156,613 | \$2 | \$0 | \$484,945 | \$10,007 | \$17,218 | \$3,161 | \$671,947 |
| SOURCES OF FUNDS BOND PROCEEDS SPECIAL TAX RECEIPTS INVESTMENT AGREEMENT EARNINGS OTHER INVESTMENT EARNINGS MISCELLANEOUS TOTAL SOURCES | \$0 \$1,411,631 \$0 \$16 <u>\$0</u> \$1,411,647 | \$0 \$0 \$0 \$0 <u>\$0</u> \$0 | \$0 \$0 \$0 \$0 \$0 \$0 | \$0 \$0 \$0 \$49 <u>\$0</u> \$49 | \$0 \$0 \$0 \$1 <u>\$0</u> \$1 | \$0 \$0 \$0 \$2 <u>\$0</u> \$2 | \$0 \$0 \$0 \$0 <u>\$0</u> \$0 | \$0 \$1,411,631 \$0 \$68 \$0 \$1,411,699 |
| USES OF FUNDS INTEREST PAYMENTS PRINCIPAL PAYMENTS PUBLIC FACILITIES PROFESSIONAL SERVICES MISCELLANEOUS TOTAL USES | \$0 \$0 \$0 \$0 \$0 \$0 | \$0 \$0 \$0 \$0 <u>\$0</u> \$0 | \$0 \$0 \$0 \$0 \$0 \$0 | \$0 \$0 \$0 \$0 <u>\$0</u> \$0 | \$0 \$0 \$0 \$0 \$0 | \$0 \$0 \$0 \$0 \$0 \$0 | \$0 \$0 \$0 \$0 <u>\$0</u> \$0 | \$0 \$0 \$0 \$0 \$0 \$0 |
| TRANSFERS | \$0 | \$0 | \$0 | \$0 | \$0 | (\$17,220) | \$17,220 | \$0 |
| ENDING BALANCE | \$1,568,260 | \$2 | \$0 | \$484,995 | \$10,008 | \$0 | \$20,381 | \$2,083,646 |

RESERVE REQUIREMENT = \$484,706.26

COUNTY OF SAN BERNARDINO IMPROVEMENT AREA NO. 1 OF COMMUNITY FACILITIES DISTRICT NO. 2006-1 (LYTLE CREEK NORTH) SPECIAL TAX BONDS, SERIES 2010 June 2011

| | SPECIAL TAX FUND | INTEREST ACCOUNT | PRINCIPAL ACCOUNT | RESERVE FUND | ADMIN EXPENSE FUND | WATER DISTRICT FACILITIES ACCOUNT | COUNTY FACILITIES ACCOUNT | TOTAL |
|---|---|---|--|---|---|---|---|---|
| BEGINNING BALANCE | \$1,568,260 | \$2 | \$0 | \$484,995 | \$10,008 | \$0 | \$20,381 | \$2,083,646 |
| SOURCES OF FUNDS BOND PROCEEDS SPECIAL TAX RECEIPTS INVESTMENT AGREEMENT EARNINGS OTHER INVESTMENT EARNINGS MISCELLANEOUS TOTAL SOURCES | \$0 \$0 \$0 \$67 <u>\$0</u> \$67 | \$0 \$0 \$0 \$0 <u>\$0</u> \$0 | \$0 \$0 \$0 \$0 \$0 \$0 | \$0 \$0 \$0 \$41 <u>\$0</u> \$41 | \$0 \$0 \$0 \$1 <u>\$0</u> \$1 | \$0 \$0 \$0 \$1 <u>\$0</u> \$1 | \$0 \$0 \$0 \$1 <u>\$0</u> \$1 | \$0 \$0 \$0 \$111 <u>\$0</u> \$111 |
| USES OF FUNDS INTEREST PAYMENTS PRINCIPAL PAYMENTS PUBLIC FACILITIES PROFESSIONAL SERVICES MISCELLANEOUS TOTAL USES | \$0 \$0 \$0 \$0 \$0 \$0 | \$0 \$0 \$0 \$0 <u>\$0</u> \$0 | \$0 \$0 \$0 \$0 \$0 \$0 | \$0 \$0 \$0 \$0 \$0 \$0 | \$0 \$0 \$0 \$0 \$0 \$0 | \$0 \$0 \$0 \$0 \$0 \$0 | \$0 \$0 \$0 \$0 \$0 \$0 | \$0 \$0 \$0 \$0 \$0 \$0 |
| TRANSFERS | \$0 | \$0 | \$0 | \$0 | \$0 | (\$1) | \$1 | \$0 |
| ENDING BALANCE | \$1,568,327 | \$2 | \$0 | \$485,036 | \$10,009 | \$0 | \$20,383 | \$2,083,757 |

RESERVE REQUIREMENT = \$484,706.26

COUNTY OF SAN BERNARDINO IMPROVEMENT AREA NO. 1 OF COMMUNITY FACILITIES DISTRICT NO. 2006-1 (LYTLE CREEK NORTH) SPECIAL TAX BONDS, SERIES 2010 July 2011

| | SPECIAL TAX FUND | INTEREST ACCOUNT | PRINCIPAL ACCOUNT | RESERVE FUND | ADMIN EXPENSE FUND | WATER DISTRICT FACILITIES ACCOUNT | COUNTY FACILITIES ACCOUNT | TOTAL |
|---|---|---|---|---|---------------------------------|---|---|---|
| BEGINNING BALANCE | \$1,568,327 | \$2 | \$0 | \$485,036 | \$10,009 | \$0 | \$20,383 | \$2,083,757 |
| SOURCES OF FUNDS BOND PROCEEDS SPECIAL TAX RECEIPTS INVESTMENT AGREEMENT EARNINGS OTHER INVESTMENT EARNINGS MISCELLANEOUS TOTAL SOURCES | \$0 \$0 \$0 \$64 <u>\$0</u> \$64 | \$0 \$0 \$0 \$0 <u>\$0</u> \$0 | \$0 \$0 \$0 \$0 \$0 \$0 | \$0 \$0 \$0 \$20 <u>\$0</u> \$20 | \$0 \$0 \$0 \$0 \$0 | \$0 \$0 \$0 \$0 \$0 \$0 | \$0 \$0 \$0 \$1 <u>\$0</u> \$1 | \$0 \$0 \$0 \$86 <u>\$0</u> \$86 |
| USES OF FUNDS INTEREST PAYMENTS PRINCIPAL PAYMENTS PUBLIC FACILITIES PROFESSIONAL SERVICES MISCELLANEOUS TOTAL USES | \$0 \$0 \$0 \$0 \$0 \$0 | \$0 \$0 \$0 \$0 <u>\$0</u> \$0 | \$0 \$0 \$0 \$0 <u>\$0</u> \$0 | \$0 \$0 \$0 \$0 <u>\$0</u> \$0 | \$0 \$0 \$0 \$0 \$0 | \$0 \$0 \$0 \$0 \$0 \$0 | \$0 \$0 \$0 \$0 \$0 \$0 | \$0 \$0 \$0 \$0 \$0 \$0 |
| TRANSFERS | (\$50,000) | \$0 | \$0 | \$0 | \$50,000 | \$0 | \$0 | \$0 |
| ENDING BALANCE | \$1,518,392 | \$2 | \$0 | \$485,056 | \$60,010 | \$0 | \$20,384 | \$2,083,843 |

RESERVE REQUIREMENT = \$484,706.26

COUNTY OF SAN BERNARDINO IMPROVEMENT AREA NO. 1 OF COMMUNITY FACILITIES DISTRICT NO. 2006-1 (LYTLE CREEK NORTH) SPECIAL TAX BONDS, SERIES 2010 August 2011

| | SPECIAL TAX FUND | INTEREST ACCOUNT | PRINCIPAL ACCOUNT | RESERVE FUND | ADMIN EXPENSE FUND | WATER DISTRICT FACILITIES ACCOUNT | COUNTY FACILITIES ACCOUNT | TOTAL |
|---|---|---|--|---|--|---|---|---|
| BEGINNING BALANCE | \$1,518,392 | \$2 | \$0 | \$485,056 | \$60,010 | \$0 | \$20,384 | \$2,083,843 |
| SOURCES OF FUNDS BOND PROCEEDS SPECIAL TAX RECEIPTS INVESTMENT AGREEMENT EARNINGS OTHER INVESTMENT EARNINGS MISCELLANEOUS TOTAL SOURCES | \$0 \$0 \$0 \$66 <u>\$0</u> \$66 | \$0 \$0 \$0 \$0 <u>\$0</u> \$0 | \$0 \$0 \$0 \$0 \$0 \$0 | \$0 \$0 \$0 \$21 <u>\$0</u> \$21 | \$0 \$0 \$0 \$1 <u>\$0</u> \$1 | \$0 \$0 \$0 \$0 \$0 \$0 | \$0 \$0 \$0 \$1 <u>\$0</u> \$1 | \$0 \$0 \$0 \$89 <u>\$0</u> \$89 |
| USES OF FUNDS INTEREST PAYMENTS PRINCIPAL PAYMENTS PUBLIC FACILITIES PROFESSIONAL SERVICES MISCELLANEOUS TOTAL USES | \$0 \$0 \$0 \$0 \$0 \$0 | \$0 \$0 \$0 \$0 \$0 | \$0 \$0 \$0 \$0 \$0 \$0 | \$0 \$0 \$0 \$0 \$0 \$0 | \$0 \$0 \$0 (\$50,000) \$0 (\$50,000) | \$0 \$0 \$0 \$0 \$0 \$0 | \$0 \$0 \$0 \$0 \$0 \$0 | \$0 \$0 \$0 (\$50,000) <u>\$0</u> (\$50,000) |
| TRANSFERS | (\$308,631) | \$178,631 | \$130,000 | \$0 | \$0 | \$0 | \$0 | \$0 |
| ENDING BALANCE | \$1,209,827 | \$178,634 | \$130,000 | \$485,076 | \$10,010 | \$0 | \$20,384 | \$2,033,931 |

RESERVE REQUIREMENT = \$484,706.26

PRINTED: 26/04/12 13:54

PAGE:10

COUNTY OF SAN BERNARDINO IMPROVEMENT AREA NO. 1 OF COMMUNITY FACILITIES DISTRICT NO. 2006-1 (LYTLE CREEK NORTH) SPECIAL TAX BONDS, SERIES 2010 September 2011

| | SPECIAL TAX FUND | INTEREST ACCOUNT | PRINCIPAL ACCOUNT | RESERVE FUND | ADMIN EXPENSE FUND | WATER DISTRICT FACILITIES ACCOUNT | COUNTY FACILITIES ACCOUNT | TOTAL |
|---|---|---|--|---|--|---|---|---|
| BEGINNING BALANCE | \$1,209,827 | \$178,634 | \$130,000 | \$485,076 | \$10,010 | \$0 | \$20,384 | \$2,033,931 |
| SOURCES OF FUNDS BOND PROCEEDS SPECIAL TAX RECEIPTS INVESTMENT AGREEMENT EARNINGS OTHER INVESTMENT EARNINGS MISCELLANEOUS TOTAL SOURCES | \$0 \$0 \$0 \$63 <u>\$0</u> \$63 | \$0 \$0 \$0 \$1 <u>\$0</u> \$1 | \$0 \$0 \$0 \$0 <u>\$0</u> \$0 | \$0 \$0 \$0 \$21 <u>\$0</u> \$21 | \$0 \$0 \$0 \$0 \$0 \$0 | \$0 \$0 \$0 \$0 \$0 \$0 | \$0 \$0 \$0 \$1 <u>\$0</u> \$1 | \$0 \$0 \$0 \$86 <u>\$0</u> \$86 |
| USES OF FUNDS INTEREST PAYMENTS PRINCIPAL PAYMENTS PUBLIC FACILITIES PROFESSIONAL SERVICES MISCELLANEOUS TOTAL USES | \$0 \$0 \$0 \$0 \$0 \$0 | (\$178,631) \$0 \$0 \$0 \$0 \$0 (\$178,631) | \$0 (\$130,000) \$0 \$0 \$0 (\$130,000) | \$0 \$0 \$0 \$0 <u>\$0</u> \$0 | \$0 \$0 \$0 \$0 \$0 | \$0 \$0 \$0 \$0 \$0 \$0 | \$0 \$0 \$0 \$0 <u>\$0</u> \$0 | (\$178,631) (\$130,000) \$0 \$0 <u>\$0</u> (\$308,631) |
| TRANSFERS | \$0 | \$0 | \$0 | \$0 | \$0 | \$0 | \$0 | \$0 |
| ENDING BALANCE | \$1,209,890 | \$3 | \$0 | \$485,097 | \$10,011 | \$0 | \$20,385 | \$1,725,386 |

RESERVE REQUIREMENT = \$484,706.26

COUNTY OF SAN BERNARDINO IMPROVEMENT AREA NO. 1 OF COMMUNITY FACILITIES DISTRICT NO. 2006-1 (LYTLE CREEK NORTH) SPECIAL TAX BONDS, SERIES 2010 October 2011

| | SPECIAL TAX FUND | INTEREST ACCOUNT | PRINCIPAL ACCOUNT | RESERVE FUND | ADMIN EXPENSE FUND | WATER DISTRICT FACILITIES ACCOUNT | COUNTY FACILITIES ACCOUNT | TOTAL |
|---|---|---|--|---|--|---|---|---|
| BEGINNING BALANCE | \$1,209,890 | \$3 | \$0 | \$485,097 | \$10,011 | \$0 | \$20,385 | \$1,725,386 |
| SOURCES OF FUNDS BOND PROCEEDS SPECIAL TAX RECEIPTS INVESTMENT AGREEMENT EARNINGS OTHER INVESTMENT EARNINGS MISCELLANEOUS TOTAL SOURCES | \$0 \$0 \$0 \$50 <u>\$0</u> \$50 | \$0 \$0 \$0 \$0 <u>\$0</u> \$0 | \$0 \$0 \$0 \$0 \$0 \$0 | \$0 \$0 \$0 \$20 <u>\$0</u> \$20 | \$0 \$0 \$0 \$0 \$0 \$0 | \$0 \$0 \$0 \$0 \$0 \$0 | \$0 \$0 \$0 \$1 <u>\$0</u> \$1 | \$0 \$0 \$0 \$71 <u>\$0</u> \$71 |
| USES OF FUNDS INTEREST PAYMENTS PRINCIPAL PAYMENTS PUBLIC FACILITIES PROFESSIONAL SERVICES MISCELLANEOUS TOTAL USES | \$0 \$0 \$0 \$0 \$0 \$0 | \$0 \$0 \$0 \$0 <u>\$0</u> \$0 | \$0 \$0 \$0 \$0 \$0 \$0 | \$0 \$0 \$0 \$0 \$0 \$0 | \$0 \$0 \$0 \$0 \$0 \$0 | \$0 \$0 \$0 \$0 \$0 \$0 | \$0 \$0 \$0 \$0 \$0 \$0 | \$0 \$0 \$0 \$0 \$0 \$0 |
| TRANSFERS | \$0 | \$0 | \$0 | \$0 | \$0 | \$0 | \$0 | \$0 |
| ENDING BALANCE | \$1,209,940 | \$3 | \$0 | \$485,117 | \$10,011 | \$0 | \$20,386 | \$1,725,457 |

RESERVE REQUIREMENT = \$484,706.26

COUNTY OF SAN BERNARDINO IMPROVEMENT AREA NO. 1 OF COMMUNITY FACILITIES DISTRICT NO. 2006-1 (LYTLE CREEK NORTH) SPECIAL TAX BONDS, SERIES 2010 November 2011

| | SPECIAL TAX FUND | INTEREST ACCOUNT | PRINCIPAL ACCOUNT | RESERVE FUND | ADMIN EXPENSE FUND | WATER DISTRICT FACILITIES ACCOUNT | COUNTY FACILITIES ACCOUNT | TOTAL |
|---|---|---|--|---|--|---|---|---|
| BEGINNING BALANCE | \$1,209,940 | \$3 | \$0 | \$485,117 | \$10,011 | \$0 | \$20,386 | \$1,725,457 |
| SOURCES OF FUNDS BOND PROCEEDS SPECIAL TAX RECEIPTS INVESTMENT AGREEMENT EARNINGS OTHER INVESTMENT EARNINGS MISCELLANEOUS TOTAL SOURCES | \$0 \$0 \$0 \$51 <u>\$0</u> \$51 | \$0 \$0 \$0 \$0 <u>\$0</u> \$0 | \$0 \$0 \$0 \$0 \$0 \$0 | \$0 \$0 \$0 \$21 <u>\$0</u> \$21 | \$0 \$0 \$0 \$0 \$0 \$0 | \$0 \$0 \$0 \$0 \$0 \$0 | \$0 \$0 \$0 \$1 <u>\$0</u> \$1 | \$0 \$0 \$0 \$73 <u>\$0</u> \$73 |
| USES OF FUNDS INTEREST PAYMENTS PRINCIPAL PAYMENTS PUBLIC FACILITIES PROFESSIONAL SERVICES MISCELLANEOUS TOTAL USES | \$0 \$0 \$0 \$0 \$0 \$0 | \$0 \$0 \$0 \$0 <u>\$0</u> \$0 | \$0 \$0 \$0 \$0 \$0 \$0 | \$0 \$0 \$0 \$0 <u>\$0</u> \$0 | \$0 \$0 \$0 \$0 \$0 | \$0 \$0 \$0 \$0 \$0 \$0 | \$0 \$0 \$0 \$0 <u>\$0</u> \$0 | \$0 \$0 \$0 \$0 \$0 \$0 |
| TRANSFERS | \$0 | \$0 | \$0 | \$0 | \$0 | \$0 | \$0 | \$0 |
| ENDING BALANCE | \$1,209,991 | \$3 | \$0 | \$485,137 | \$10,012 | \$0 | \$20,387 | \$1,725,530 |

RESERVE REQUIREMENT = \$484,706.26

COUNTY OF SAN BERNARDINO IMPROVEMENT AREA NO. 1 OF COMMUNITY FACILITIES DISTRICT NO. 2006-1 (LYTLE CREEK NORTH) SPECIAL TAX BONDS, SERIES 2010 December 2011

| | SPECIAL TAX FUND | INTEREST ACCOUNT | PRINCIPAL ACCOUNT | RESERVE FUND | ADMIN EXPENSE FUND | WATER DISTRICT FACILITIES ACCOUNT | COUNTY FACILITIES ACCOUNT | TOTAL |
|---|---|---|---|---|--|---|---|---|
| BEGINNING BALANCE | \$1,209,991 | \$3 | \$0 | \$485,137 | \$10,012 | \$0 | \$20,387 | \$1,725,530 |
| SOURCES OF FUNDS BOND PROCEEDS SPECIAL TAX RECEIPTS INVESTMENT AGREEMENT EARNINGS OTHER INVESTMENT EARNINGS MISCELLANEOUS TOTAL SOURCES | \$0 \$0 \$0 \$50 <u>\$0</u> \$50 | \$0 \$0 \$0 \$0 <u>\$0</u> \$0 | \$0 \$0 \$0 \$0 <u>\$0</u> \$0 | \$0 \$0 \$0 \$20 <u>\$0</u> \$20 | \$0 \$0 \$0 \$0 \$0 \$0 | \$0 \$0 \$0 \$0 \$0 \$0 | \$0 \$0 \$0 \$1 <u>\$0</u> \$1 | \$0 \$0 \$0 \$71 <u>\$0</u> \$71 |
| USES OF FUNDS INTEREST PAYMENTS PRINCIPAL PAYMENTS PUBLIC FACILITIES PROFESSIONAL SERVICES MISCELLANEOUS TOTAL USES | \$0 \$0 \$0 \$0 \$0 \$0 | \$0 \$0 \$0 \$0 <u>\$0</u> \$0 | \$0 \$0 \$0 \$0 <u>\$0</u> \$0 | \$0 \$0 \$0 \$0 <u>\$0</u> \$0 | \$0 \$0 \$0 \$0 \$0 \$0 | \$0 \$0 \$0 \$0 \$0 \$0 | \$0 \$0 \$0 \$0 \$0 \$0 | \$0 \$0 \$0 \$0 \$0 \$0 |
| TRANSFERS | \$0 | \$0 | \$0 | \$0 | \$0 | \$20,388 | (\$20,388) | \$0 |
| ENDING BALANCE | \$1,210,041 | \$3 | \$0 | \$485,157 | \$10,012 | \$20,388 | \$0 | \$1,725,601 |

RESERVE REQUIREMENT = \$484,706.26

COUNTY OF SAN BERNARDINO IMPROVEMENT AREA NO. 1 OF COMMUNITY FACILITIES DISTRICT NO. 2006-1 (LYTLE CREEK NORTH) SPECIAL TAX BONDS, SERIES 2010 January 2012

| | SPECIAL TAX FUND | INTEREST ACCOUNT | PRINCIPAL ACCOUNT | RESERVE FUND | ADMIN EXPENSE FUND | WATER DISTRICT FACILITIES ACCOUNT | COUNTY FACILITIES ACCOUNT | TOTAL |
|---|---|---|--|---|--|---|---|---|
| BEGINNING BALANCE | \$1,210,041 | \$3 | \$0 | \$485,157 | \$10,012 | \$20,388 | \$0 | \$1,725,601 |
| SOURCES OF FUNDS BOND PROCEEDS SPECIAL TAX RECEIPTS INVESTMENT AGREEMENT EARNINGS OTHER INVESTMENT EARNINGS MISCELLANEOUS TOTAL SOURCES | \$0 \$0 \$0 \$50 <u>\$0</u> \$50 | \$0 \$0 \$0 \$0 <u>\$0</u> \$0 | \$0 \$0 \$0 \$0 \$0 \$0 | \$0 \$0 \$0 \$20 <u>\$0</u> \$20 | \$0 \$0 \$0 \$0 \$0 \$0 | \$0 \$0 \$0 \$1 <u>\$0</u> \$1 | \$0 \$0 \$0 \$0 <u>\$0</u> \$0 | \$0 \$0 \$0 \$71 <u>\$0</u> \$71 |
| USES OF FUNDS INTEREST PAYMENTS PRINCIPAL PAYMENTS PUBLIC FACILITIES PROFESSIONAL SERVICES MISCELLANEOUS TOTAL USES | \$0 \$0 \$0 \$0 \$0 \$0 | \$0 \$0 \$0 \$0 <u>\$0</u> \$0 | \$0 \$0 \$0 \$0 \$0 \$0 | \$0 \$0 \$0 \$0 <u>\$0</u> \$0 | \$0 \$0 \$0 \$0 \$0 | \$0 \$0 \$0 \$0 \$0 \$0 | \$0 \$0 \$0 \$0 <u>\$0</u> \$0 | \$0 \$0 \$0 \$0 \$0 \$0 |
| TRANSFERS | \$0 | \$0 | \$0 | \$0 | \$0 | \$0 | \$0 | \$0 |
| ENDING BALANCE | \$1,210,091 | \$3 | \$0 | \$485,177 | \$10,012 | \$20,389 | \$0 | \$1,725,672 |

RESERVE REQUIREMENT = \$484,706.26

COUNTY OF SAN BERNARDINO IMPROVEMENT AREA NO. 1 OF COMMUNITY FACILITIES DISTRICT NO. 2006-1 (LYTLE CREEK NORTH) SPECIAL TAX BONDS, SERIES 2010 February 2012

| | SPECIAL TAX FUND | INTEREST ACCOUNT | PRINCIPAL ACCOUNT | RESERVE FUND | ADMIN EXPENSE FUND | WATER DISTRICT FACILITIES ACCOUNT | COUNTY FACILITIES ACCOUNT | TOTAL |
|---|---|---|--|---|--|---|---|---|
| BEGINNING BALANCE | \$1,210,091 | \$3 | \$0 | \$485,177 | \$10,012 | \$20,389 | \$0 | \$1,725,672 |
| SOURCES OF FUNDS BOND PROCEEDS SPECIAL TAX RECEIPTS INVESTMENT AGREEMENT EARNINGS OTHER INVESTMENT EARNINGS MISCELLANEOUS TOTAL SOURCES | \$0 \$0 \$0 \$41 <u>\$0</u> \$41 | \$0 \$0 \$0 \$0 <u>\$0</u> \$0 | \$0 \$0 \$0 \$0 \$0 \$0 | \$0 \$0 \$0 \$16 <u>\$0</u> \$16 | \$0 \$0 \$0 \$0 \$0 \$0 | \$0 \$0 \$0 \$1 <u>\$0</u> \$1 | \$0 \$0 \$0 \$0 \$0 \$0 | \$0 \$0 \$0 \$58 <u>\$0</u> \$58 |
| USES OF FUNDS INTEREST PAYMENTS PRINCIPAL PAYMENTS PUBLIC FACILITIES PROFESSIONAL SERVICES MISCELLANEOUS TOTAL USES | \$0 \$0 \$0 \$0 \$0 \$0 | \$0 \$0 \$0 \$0 \$0 | \$0 \$0 \$0 \$0 \$0 \$0 | \$0 \$0 \$0 \$0 <u>\$0</u> \$0 | \$0 \$0 \$0 \$0 \$0 | \$0 \$0 \$0 \$0 \$0 \$0 | \$0 \$0 \$0 \$0 <u>\$0</u> \$0 | \$0 \$0 \$0 \$0 \$0 \$0 |
| TRANSFERS | (\$177,656) | \$177,656 | \$0 | \$0 | \$0 | \$0 | \$0 | \$0 |
| ENDING BALANCE | \$1,032,475 | \$177,659 | \$0 | \$485,194 | \$10,013 | \$20,389 | \$0 | \$1,725,731 |

RESERVE REQUIREMENT = \$484,706.26

PRINTED: 26/04/12 13:54

PAGE:16

COUNTY OF SAN BERNARDINO IMPROVEMENT AREA NO. 1 OF COMMUNITY FACILITIES DISTRICT NO. 2006-1 (LYTLE CREEK NORTH) SPECIAL TAX BONDS, SERIES 2010 March 2012

| | SPECIAL TAX FUND | INTEREST ACCOUNT | PRINCIPAL ACCOUNT | RESERVE FUND | ADMIN EXPENSE FUND | WATER DISTRICT FACILITIES ACCOUNT | COUNTY FACILITIES ACCOUNT | TOTAL |
|---|---|---|---|---|--|---|--|---|
| BEGINNING BALANCE | \$1,032,475 | \$177,659 | \$0 | \$485,194 | \$10,013 | \$20,389 | \$0 | \$1,725,731 |
| SOURCES OF FUNDS BOND PROCEEDS SPECIAL TAX RECEIPTS INVESTMENT AGREEMENT EARNINGS OTHER INVESTMENT EARNINGS MISCELLANEOUS TOTAL SOURCES | \$0 \$0 \$0 \$35 <u>\$0</u> \$35 | \$0 \$0 \$0 \$3 <u>\$0</u> \$3 | \$0 \$0 \$0 \$0 \$0 \$0 | \$0 \$0 \$0 \$15 <u>\$0</u> \$15 | \$0 \$0 \$0 \$0 \$0 | \$0 \$0 \$0 \$1 <u>\$0</u> \$1 | \$0 \$0 \$0 \$0 \$0 \$0 | \$0 \$0 \$0 \$55 <u>\$0</u> \$55 |
| USES OF FUNDS INTEREST PAYMENTS PRINCIPAL PAYMENTS PUBLIC FACILITIES PROFESSIONAL SERVICES MISCELLANEOUS TOTAL USES | \$0 \$0 \$0 \$0 \$0 \$0 | (\$177,656) \$0 \$0 \$0 \$0 \$0 (\$177,656) | \$0 \$0 \$0 \$0 <u>\$0</u> \$0 | \$0 \$0 \$0 \$0 <u>\$0</u> \$0 | \$0 \$0 \$0 \$0 \$0 \$0 | \$0 \$0 \$0 \$0 \$0 \$0 | \$0 \$0 \$0 \$0 \$0 \$0 | (\$177,656) \$0 \$0 \$0 \$0 \$0 (\$177,656) |
| TRANSFERS | \$0 | \$0 | \$0 | \$0 | \$0 | \$0 | \$0 | \$0 |
| ENDING BALANCE | \$1,032,511 | \$6 | \$0 | \$485,209 | \$10,013 | \$20,390 | \$0 | \$1,548,129 |

RESERVE REQUIREMENT = \$484,706.26

EXHIBIT C

County of San Bernardino Improvement Area No. 1 of Community Facilities District No. 2006-1

> Special Tax Roll Fiscal Year 2012-2013

Exhibit C

County of San Bernardino IA No. 1 of CFD No. 2006-1
FY 2012-2013 Special Tax Levy

| Assessor's Parcel Number | Zone | FY 2012-13 Special Tax |
|----------------------------|------------------|--------------------------|
| 0239-882-01 | ZONE B | \$2,136.05 |
| 0239-882-02 | ZONE B | \$2,017.26 |
| 0239-883-01 | ZONE B | \$2,136.05 |
| 0239-883-02 | ZONE B | \$2,017.26 |
| 0239-883-03 | ZONE B | \$2,017.26 |
| 0239-883-04 | ZONE B | \$2,136.05 |
| 0239-883-05 | ZONE B | \$2,017.26 |
| 0239-883-09 | ZONE B | \$2,017.26 |
| 0239-883-10 | ZONE B | \$2,136.05 |
| 0239-883-11 | ZONE B | \$2,017.26 |
| 0239-883-12 | ZONE B | \$2,136.05 |
| 0239-883-13 | ZONE B | \$2,017.26 |
| 0239-883-14 | ZONE B | \$1,847.03 |
| 0239-883-15 | ZONE B | \$1,917.03 |
| 0239-883-16 | ZONE B | \$1,847.03 |
| 0239-883-17 | ZONE B | \$1,847.03 |
| 0239-883-18 | ZONE B | \$1,847.03 |
| 0239-883-19 | ZONE B | \$1,847.03 |
| 0239-883-20 | ZONE B | \$1,847.03 |
| 0239-883-21 | ZONE B | \$1,847.03 |
| 0239-883-22 | ZONE B | \$1,847.03 |
| 0239-883-23 | ZONE B | \$1,847.03 |
| 0239-883-24 | ZONE B | \$1,847.03 |
| 0239-883-25 | ZONE B | \$1,847.03 |
| 0239-883-26 | ZONE B | \$1,847.03 |
| 0239-883-27 | ZONE B | \$1,847.03 |
| 0239-883-28 | ZONE B | \$1,847.03 |
| 0239-883-29 | ZONE B | \$1,847.03 |
| 0239-883-30 | ZONE B | \$1,847.03 |
| 0239-883-57 | ZONE B | \$2,017.26 |
| 0239-883-58 0239-883-59 | ZONE B | \$2,017.26 |
| | ZONE B ZONE B | \$2,017.26 |
| 0239-884-01 0239-884-02 | ZONE B | \$1,847.03 \$1,847.03 |
| 0239-884-03 | ZONE B | \$1,847.03 \$1,847.03 |
| 0239-884-04 | ZONE B | \$1,847.03 \$1,847.03 |
| 0239-884-05 | ZONE B | \$1,847.03 \$1,847.03 |
| 0239-884-06 | ZONE B | \$1,847.03 \$1,847.03 |
| 0239-884-07 | ZONE B | \$1,917.03 |
| 0239-884-08 | ZONE B | \$1,847.03 |
| 0239-884-09 | ZONE B | \$1,847.03 \$1,847.03 |
| 0239-884-10 | ZONE A | \$1,673.63 |
| 0239-884-11 | ZONE A | \$1,593.02 |
| 0239-884-12 | ZONE A | \$1,650.82 |
| 0239-884-13 | ZONE A | \$1,673.63 |
| 0239-884-14 | ZONE A | \$1,650.82 |
| 020, 001 11 | | Ψ1,050.0 2 |

C:\Documents\IA1levy1213.rpt Page 1 of 9

Exhibit C

County of San Bernardino IA No. 1 of CFD No. 2006-1
FY 2012-2013 Special Tax Levy

| Assessor's Parcel Number | Zone | FY 2012-13 Special Tax |
|--------------------------|--------|------------------------|
| 0239-884-15 | ZONE A | \$1,673.63 |
| 0239-884-16 | ZONE A | \$1,593.02 |
| 0239-884-17 | ZONE A | \$1,576.05 |
| 0239-884-18 | ZONE A | \$1,650.82 |
| 0239-884-19 | ZONE A | \$1,593.02 |
| 0239-884-20 | ZONE A | \$1,650.82 |
| 0239-884-21 | ZONE A | \$1,576.05 |
| 0239-884-22 | ZONE A | \$1,593.02 |
| 0239-884-23 | ZONE A | \$1,650.82 |
| 0239-884-24 | ZONE A | \$1,673.63 |
| 0239-884-25 | ZONE A | \$1,650.82 |
| 0239-884-26 | ZONE A | \$1,673.63 |
| 0239-884-27 | ZONE A | \$1,593.02 |
| 0239-884-28 | ZONE A | \$1,673.63 |
| 0239-884-29 | ZONE A | \$1,650.82 |
| 0239-884-30 | ZONE A | \$1,673.63 |
| 0239-884-31 | ZONE A | \$1,650.82 |
| 0239-884-32 | ZONE A | \$1,593.02 |
| 0239-884-33 | ZONE A | \$1,673.63 |
| 0239-884-34 | ZONE A | \$1,650.82 |
| 0239-884-35 | ZONE A | \$1,673.63 |
| 0239-884-36 | ZONE A | \$1,593.02 |
| 0239-884-37 | ZONE A | \$1,593.02 |
| 0239-884-38 | ZONE A | \$1,650.82 |
| 0239-884-39 | ZONE A | \$1,673.63 |
| 0239-884-40 | ZONE A | \$1,576.05 |
| 0239-884-41 | ZONE A | \$1,538.40 |
| 0239-884-45 | ZONE A | \$1,576.05 |
| 0239-884-46 | ZONE A | \$1,593.02 |
| 0239-884-47 | ZONE A | \$1,650.82 |
| 0239-884-48 | ZONE A | \$1,576.05 |
| 0239-884-49 | ZONE A | \$1,576.05 |
| 0239-884-50 | ZONE A | \$1,593.02 |
| 0239-884-51 | ZONE A | \$1,650.82 |
| 0239-884-52 | ZONE A | \$1,576.05 |
| 0239-884-53 | ZONE A | \$1,650.82 |
| 0239-884-54 | ZONE A | \$1,576.05 |
| 0239-884-55 | ZONE A | \$1,593.02 |
| 0239-884-56 | ZONE A | \$1,650.82 |
| 0239-884-57 | ZONE A | \$1,576.05 |
| 0239-884-58 | ZONE A | \$1,593.02 |
| 0239-884-59 | ZONE A | \$1,576.05 |
| 0239-885-08 | ZONE A | \$1,593.02 |
| 0239-885-09 | ZONE A | \$1,650.82 |
| 0239-885-10 | ZONE A | \$1,593.02 |
| 0239-885-11 | ZONE A | \$1,576.05 |
| 0239-885-12 | ZONE A | \$1,650.82 |

C:\Documents\IA1levy1213.rpt Page 2 of 9

Exhibit C

County of San Bernardino IA No. 1 of CFD No. 2006-1

FY 2012-2013 Special Tax Levy

| Assessor's Parcel Number | Zone | FY 2012-13 Special Tax |
|--------------------------|--------|------------------------|
| 0239-885-13 | ZONE A | \$1,593.02 |
| 0239-885-14 | ZONE A | \$1,576.05 |
| 0239-885-15 | ZONE A | \$1,650.82 |
| 0239-885-16 | ZONE A | \$1,593.02 |
| 0239-885-17 | ZONE A | \$1,650.82 |
| 0239-885-18 | ZONE A | \$1,576.05 |
| 0239-885-19 | ZONE A | \$1,650.82 |
| 0239-885-20 | ZONE A | \$1,593.02 |
| 0239-885-21 | ZONE A | \$1,593.02 |
| 0239-885-22 | ZONE A | \$1,650.82 |
| 0239-885-23 | ZONE A | \$1,576.05 |
| 0239-885-24 | ZONE A | \$1,650.82 |
| 0239-885-25 | ZONE A | \$1,576.05 |
| 0239-885-26 | ZONE A | \$1,576.05 |
| 0239-885-27 | ZONE A | \$1,650.82 |
| 0239-886-01 | ZONE B | \$2,017.26 |
| 0239-886-02 | ZONE B | \$2,136.05 |
| 0239-886-03 | ZONE B | \$2,017.26 |
| 0239-886-04 | ZONE B | \$2,017.26 |
| 0239-886-05 | ZONE B | \$2,136.05 |
| 0239-886-06 | ZONE B | \$2,017.26 |
| 0239-886-21 | ZONE B | \$1,847.03 |
| 0239-886-22 | ZONE B | \$1,847.03 |
| 0239-886-23 | ZONE B | \$1,847.03 |
| 0239-886-24 | ZONE B | \$1,847.03 |
| 0239-886-25 | ZONE B | \$1,847.03 |
| 0239-886-26 | ZONE B | \$1,847.03 |
| 0239-886-27 | ZONE B | \$1,847.03 |
| 0239-886-28 | ZONE B | \$1,847.03 |
| 0239-886-29 | ZONE B | \$1,847.03 |
| 0239-886-30 | ZONE B | \$1,847.03 |
| 0239-886-31 | ZONE B | \$1,847.03 |
| 0239-886-32 | ZONE B | \$1,847.03 |
| 0239-886-33 | ZONE B | \$1,847.03 |
| 0239-886-34 | ZONE B | \$1,847.03 |
| 0239-886-35 | ZONE A | \$1,576.05 |
| 0239-886-36 | ZONE A | \$1,673.63 |
| 0239-886-37 | ZONE A | \$1,673.63 |
| 0239-886-38 | ZONE A | \$1,593.02 |
| 0239-886-39 | ZONE A | \$1,650.82 |
| 0239-886-40 | ZONE A | \$1,593.02 |
| 0239-886-41 | ZONE A | \$1,576.05 |
| 0239-886-42 | ZONE A | \$1,650.82 |
| 0239-886-43 | ZONE A | \$1,538.40 |
| 0239-886-44 | ZONE A | \$1,673.63 |
| 0239-886-45 | ZONE A | \$1,650.82 |
| 0239-886-46 | ZONE A | \$1,538.40 |
| | | |

C:\Documents\IA1levy1213.rpt Page 3 of 9

Exhibit C

County of San Bernardino IA No. 1 of CFD No. 2006-1
FY 2012-2013 Special Tax Levy

| Assessor's Parcel Number | Zone | FY 2012-13 Special Tax |
|--------------------------|--------|------------------------|
| 0239-886-47 | ZONE A | \$1,673.63 |
| 0239-886-48 | ZONE A | \$1,650.82 |
| 0239-886-49 | ZONE A | \$1,673.63 |
| 0239-886-50 | ZONE A | \$1,650.82 |
| 0239-886-51 | ZONE A | \$1,538.40 |
| 0239-886-52 | ZONE A | \$1,673.63 |
| 0239-886-53 | ZONE A | \$1,650.82 |
| 0239-892-01 | ZONE A | \$1,673.63 |
| 0239-892-02 | ZONE A | \$1,650.82 |
| 0239-892-03 | ZONE A | \$1,593.02 |
| 0239-892-04 | ZONE A | \$1,673.63 |
| 0239-892-05 | ZONE A | \$1,650.82 |
| 0239-892-06 | ZONE A | \$1,593.02 |
| 0239-892-07 | ZONE A | \$1,673.63 |
| 0239-892-08 | ZONE A | \$1,650.82 |
| 0239-892-09 | ZONE A | \$1,593.02 |
| 0239-892-10 | ZONE A | \$1,538.40 |
| 0239-892-11 | ZONE A | \$1,576.05 |
| 0239-892-12 | ZONE A | \$1,593.02 |
| 0239-892-13 | ZONE A | \$1,538.40 |
| 0239-892-14 | ZONE A | \$1,593.02 |
| 0239-892-15 | ZONE A | \$1,576.05 |
| 0239-892-16 | ZONE A | \$1,593.02 |
| 0239-892-17 | ZONE A | \$1,576.05 |
| 0239-892-18 | ZONE A | \$1,538.40 |
| 0239-892-19 | ZONE A | \$1,593.02 |
| 0239-892-20 | ZONE A | \$1,538.40 |
| 0239-892-21 | ZONE A | \$1,593.02 |
| 0239-892-22 | ZONE A | \$1,576.05 |
| 0239-892-23 | ZONE A | \$1,593.02 |
| 0239-892-24 | ZONE A | \$1,576.05 |
| 0239-892-25 | ZONE A | \$1,593.02 |
| 0239-892-26 | ZONE A | \$1,538.40 |
| 0239-892-27 | ZONE A | \$1,576.05 |
| 0239-892-28 | ZONE A | \$1,673.63 |
| 0239-892-29 | ZONE A | \$1,650.82 |
| 0239-892-30 | ZONE A | \$1,673.63 |
| 0239-892-31 | ZONE A | \$1,650.82 |
| 0239-892-32 | ZONE A | \$1,593.02 |
| 0239-892-33 | ZONE A | \$1,673.63 |
| 0239-892-34 | ZONE A | \$1,650.82 |
| 0239-892-35 | ZONE A | \$1,593.02 |
| 0239-892-36 | ZONE A | \$1,673.63 |
| 0239-892-37 | ZONE A | \$1,650.82 |
| 0239-892-38 | ZONE A | \$1,576.05 |
| 0239-892-39 | ZONE A | \$1,593.02 |
| 0239-892-40 | ZONE A | \$1,576.05 |
| | | |

C:\Documents\IA1levy1213.rpt Page 4 of 9

Exhibit C

County of San Bernardino IA No. 1 of CFD No. 2006-1

FY 2012-2013 Special Tax Levy

| Assessor's Parcel Number | <u>Zone</u> | FY 2012-13 Special Tax |
|--------------------------|-------------|------------------------|
| 0239-892-41 | ZONE A | \$1,593.02 |
| 0239-892-42 | ZONE A | \$1,576.05 |
| 0239-892-43 | ZONE A | \$1,538.40 |
| 0239-892-44 | ZONE A | \$1,593.02 |
| 0239-892-45 | ZONE A | \$1,576.05 |
| 0239-892-46 | ZONE A | \$1,538.40 |
| 0239-892-47 | ZONE A | \$1,593.02 |
| 0239-892-48 | ZONE A | \$1,576.05 |
| 0239-892-49 | ZONE A | \$1,576.05 |
| 0239-892-50 | ZONE A | \$1,593.02 |
| 0239-892-51 | ZONE A | \$1,538.40 |
| 0239-892-52 | ZONE A | \$1,576.05 |
| 0239-892-53 | ZONE A | \$1,593.02 |
| 0239-892-54 | ZONE A | \$1,576.05 |
| 0239-892-55 | ZONE A | \$1,593.02 |
| 0239-892-56 | ZONE A | \$1,538.40 |
| 0239-892-57 | ZONE A | \$1,593.02 |
| 0239-892-58 | ZONE A | \$1,576.05 |
| 0239-892-59 | ZONE A | \$1,538.40 |
| 0239-892-60 | ZONE A | \$1,593.02 |
| 0239-892-61 | ZONE A | \$1,576.05 |
| 0239-892-62 | ZONE A | \$1,593.02 |
| 0239-892-63 | ZONE A | \$1,576.05 |
| 0239-892-64 | ZONE A | \$1,593.02 |
| 0239-892-65 | ZONE A | \$1,538.40 |
| 0239-892-66 | ZONE A | \$1,593.02 |
| 0239-892-67 | ZONE A | \$1,538.40 |
| 0239-892-68 | ZONE A | \$1,576.05 |
| 0239-892-69 | ZONE A | \$1,593.02 |
| 0239-892-70 | ZONE A | \$1,538.40 |
| 0239-892-71 | ZONE A | \$1,576.05 |
| 0239-892-72 | ZONE A | \$1,593.02 |
| 0239-892-73 | ZONE A | \$1,593.02 |
| 0239-892-74 | ZONE A | \$1,576.05 |
| 0239-892-75 | ZONE A | \$1,593.02 |
| 0239-892-76 | ZONE A | \$1,673.63 |
| 0239-892-77 | ZONE A | \$1,650.82 |
| 0239-892-78 | ZONE A | \$1,673.63 |
| 0239-892-79 | ZONE A | \$1,593.02 |
| 0239-892-80 | ZONE A | \$1,650.82 |
| 0239-892-81 | ZONE A | \$1,538.40 |
| 0239-892-82 | ZONE A | \$1,576.05 |
| 0239-892-83 | ZONE A | \$1,593.02 |
| 0239-892-84 | ZONE A | \$1,538.40 |
| 0239-892-85 | ZONE A | \$1,593.02 |
| 0239-892-86 | ZONE A | \$1,576.05 |
| 0239-892-87 | ZONE A | \$1,593.02 |
| | | |

C:\Documents\IA1levy1213.rpt Page 5 of 9

Exhibit C

County of San Bernardino IA No. 1 of CFD No. 2006-1
FY 2012-2013 Special Tax Levy

| 4 LD 137 L | 7 | EN 2012 12 C ' 1 E |
|--------------------------------------|----------------|--------------------------------------|
| Assessor's Parcel Number 0239-892-88 | Zone ZONE A | FY 2012-13 Special Tax \$1,538.40 |
| 0239-892-89 | ZONE A | \$1,576.05 |
| 0239-892-90 | ZONE A | \$1,538.40 |
| 0239-892-91 | ZONE A | \$1,593.02 |
| 0239-892-92 | ZONE A | \$1,538.40 |
| 0239-893-01 | ZONE A | \$1,593.02 |
| 0239-893-02 | ZONE A | \$1,538.40 |
| 0239-893-03 | ZONE A | \$1,576.05 |
| 0239-893-04 | ZONE A | \$1,593.02 |
| 0239-893-05 | ZONE A | \$1,576.05 |
| 0239-893-06 | ZONE A | \$1,593.02 |
| 0239-893-08 | ZONE A | \$1,538.40 |
| 0239-893-09 | ZONE A | \$1,576.05 |
| 0239-893-10 | ZONE A | \$1,593.02 |
| 0239-893-11 | ZONE A | \$1,538.40 |
| 0239-893-12 | ZONE A | \$1,593.02 |
| 0239-893-13 | ZONE A | \$1,576.05 |
| 0239-893-14 | ZONE A | \$1,576.05 |
| 0239-893-15 | ZONE A | \$1,593.02 |
| 0239-893-16 | ZONE A | \$1,576.05 |
| 0239-893-17 | ZONE A | \$1,538.40 |
| 0239-893-18 | ZONE A | \$1,593.02 |
| 0239-893-19 | ZONE A | \$1,576.05 |
| 0239-893-20 | ZONE A | \$1,576.05 |
| 0239-893-21 | ZONE A | \$1,593.02 |
| 0239-893-22 | ZONE A | \$1,593.02 |
| 0239-893-23 | ZONE A | \$1,576.05 |
| 0239-893-24 | ZONE A | \$1,538.40 |
| 0239-893-25 | ZONE A | \$1,673.63 |
| 0239-893-26 | ZONE A | \$1,593.02 |
| 0239-893-27 | ZONE A | \$1,650.82 |
| 0239-893-28 | ZONE A | \$1,673.63 |
| 0239-893-29 | ZONE A | \$1,593.02 |
| 0239-893-30 | ZONE A | \$1,593.02 |
| 0239-893-31 | ZONE A | \$1,538.40 |
| 0239-893-32 | ZONE A | \$1,576.05 |
| 0239-893-33 | ZONE A | \$1,538.40 |
| 0239-893-34 | ZONE A | \$1,593.02 |
| 0239-893-35 | ZONE A | \$1,576.05 |
| 0239-893-36 | ZONE A | \$1,593.02 |
| 0239-893-37 | ZONE A | \$1,538.40 |
| 0239-893-38 | ZONE A | \$1,593.02 |
| 0239-893-39 | ZONE A | \$1,650.82 |
| 0239-893-40 | ZONE A | \$1,673.63 |
| 0239-893-41 | ZONE A | \$1,593.02 |
| 0239-893-42 | ZONE A | \$1,650.82 |
| 0239-893-43 | ZONE A | \$1,538.40 |
| | | * * |

C:\Documents\IA1levy1213.rpt Page 6 of 9

Exhibit C

County of San Bernardino IA No. 1 of CFD No. 2006-1

FY 2012-2013 Special Tax Levy

| Assessor's Parcel Number | Zone | FY 2012-13 Special Tax |
|--------------------------|--------|------------------------|
| 0239-893-44 | ZONE A | \$1,576.05 |
| 0239-893-45 | ZONE A | \$1,650.82 |
| 0239-893-46 | ZONE A | \$1,538.40 |
| 0239-893-47 | ZONE A | \$1,650.82 |
| 0239-893-48 | ZONE A | \$1,673.63 |
| 0239-893-49 | ZONE A | \$1,650.82 |
| 0239-893-50 | ZONE A | \$1,673.63 |
| 0239-893-51 | ZONE A | \$1,593.02 |
| 0239-893-52 | ZONE A | \$1,673.63 |
| 0239-893-53 | ZONE A | \$1,650.82 |
| 0239-893-54 | ZONE A | \$1,673.63 |
| 0239-893-55 | ZONE A | \$1,650.82 |
| 0239-893-56 | ZONE A | \$1,673.63 |
| 0239-893-57 | ZONE A | \$1,593.02 |
| 0239-893-58 | ZONE B | \$1,847.03 |
| 0239-893-59 | ZONE B | \$1,917.03 |
| 0239-893-60 | ZONE B | \$1,847.03 |
| 0239-893-61 | ZONE B | \$1,917.03 |
| 0239-893-62 | ZONE B | \$2,017.26 |
| 0239-893-63 | ZONE B | \$2,017.26 |
| 0239-893-64 | ZONE B | \$2,136.05 |
| 0239-894-01 | ZONE B | \$1,917.03 |
| 0239-894-02 | ZONE B | \$1,847.03 |
| 0239-894-03 | ZONE B | \$1,917.03 |
| 0239-894-22 | ZONE B | \$1,847.03 |
| 0239-894-23 | ZONE B | \$1,847.03 |
| 0239-894-24 | ZONE B | \$1,917.03 |
| 0239-894-29 | ZONE B | \$1,847.03 |
| 0239-894-30 | ZONE B | \$1,847.03 |
| 0239-894-31 | ZONE B | \$1,847.03 |
| 0239-894-32 | ZONE B | \$1,847.03 |
| 0239-894-33 | ZONE B | \$1,847.03 |
| 0239-894-34 | ZONE B | \$1,847.03 |
| 0239-894-35 | ZONE B | \$1,917.03 |
| 0239-894-36 | ZONE B | \$1,847.03 |
| 0239-894-37 | ZONE B | \$1,917.03 |
| 0239-894-38 | ZONE B | \$1,917.03 |
| 0239-894-39 | ZONE B | \$1,847.03 |
| 0239-894-40 | ZONE B | \$1,847.03 |
| 0239-894-41 | ZONE B | \$1,917.03 |
| 0239-894-42 | ZONE B | \$1,847.03 |
| 0239-894-43 | ZONE B | \$1,847.03 |
| 0239-894-44 | ZONE B | \$1,917.03 |
| 0239-894-45 | ZONE B | \$1,847.03 |
| 0239-894-46 | ZONE B | \$1,917.03 |
| 0239-894-47 | ZONE B | \$1,847.03 |
| 0239-894-48 | ZONE B | \$1,847.03 |
| | | |

C:\Documents\IA1levy1213.rpt Page 7 of 9

Exhibit C

County of San Bernardino IA No. 1 of CFD No. 2006-1

FY 2012-2013 Special Tax Levy

| A agaagaal'a Dagaal Niyoshar | 7 | EV 2012 12 Special Toy |
|---|-----------------------|--------------------------------------|
| Assessor's Parcel Number 0239-894-49 | <u>Zone</u> ZONE B | FY 2012-13 Special Tax \$1,847.03 |
| 0239-895-09 | ZONE B | \$2,017.26 |
| 0239-895-10 | ZONE B | \$2,017.26 |
| 0239-895-11 | ZONE B | \$2,136.05 |
| 0239-895-12 | ZONE B | \$2,017.26 |
| 0239-895-13 | ZONE B | \$2,136.05 |
| 0239-895-14 | ZONE B | \$2,017.26 |
| 0239-895-15 | ZONE B | \$1,847.03 |
| 0239-895-17 | ZONE B | \$2,136.05 |
| 0239-895-18 | ZONE B | \$2,017.26 |
| 0239-895-19 | ZONE B | \$2,017.26 |
| 0239-896-01 | ZONE A | \$1,593.02 |
| 0239-896-02 | ZONE A | \$1,576.05 |
| 0239-896-03 | ZONE A | \$1,593.02 |
| 0239-896-04 | ZONE A | \$1,576.05 |
| 0239-896-05 | ZONE A | \$1,593.02 |
| 0239-896-06 | ZONE A | \$1,538.40 |
| 0239-896-07 | ZONE A | \$1,593.02 |
| 0239-896-08 | ZONE A | \$1,576.05 |
| 0239-896-09 | ZONE A | \$1,538.40 |
| 0239-896-10 | ZONE A | \$1,593.02 |
| 0239-896-11 | ZONE A | \$1,673.63 |
| 0239-896-12 | ZONE A | \$1,593.02 |
| 0239-896-13 | ZONE A | \$1,673.63 |
| 0239-896-14 | ZONE A | \$1,650.82 |
| 0239-896-15 | ZONE A | \$1,673.63 |
| 0239-896-16 | ZONE A | \$1,650.82 |
| 0239-896-17 | ZONE A | \$1,673.63 |
| 0239-896-18 | ZONE A | \$1,650.82 |
| 0239-896-19 | ZONE A | \$1,673.63 |
| 0239-896-20 | ZONE A | \$1,650.82 |
| 0239-896-21 | ZONE A | \$1,673.63 |
| 0239-896-22 | ZONE A | \$1,593.02 |
| 0239-896-23 | ZONE A | \$1,538.40 |
| 0239-896-24 | ZONE A | \$1,576.05 |
| 0239-896-25 | ZONE A | \$1,538.40 |
| 0239-896-26 | ZONE A | \$1,576.05 |
| 0239-896-27 | ZONE A | \$1,593.02 |
| 0239-896-28 | ZONE A | \$1,538.40 |
| 0239-896-29 | ZONE A | \$1,593.02 |
| 0239-896-30 | ZONE A | \$1,673.63 |
| 0239-896-31 | ZONE A | \$1,650.82 |
| 0239-896-32 | ZONE A | \$1,593.02 |
| 0239-896-33 | ZONE A | \$1,673.63 |
| 0239-896-34 | ZONE A | \$1,650.82 |
| 0239-896-35 | ZONE A | \$1,673.63 |
| | ZONE A ZONE A | · • |
| 0239-896-36 | ZUNE A | \$1,593.02 |

C:\Documents\IA1levy1213.rpt Page 8 of 9

Exhibit C

County of San Bernardino IA No. 1 of CFD No. 2006-1
FY 2012-2013 Special Tax Levy

| Assessor's Parcel Number | Zone | FY 2012-13 Special Tax |
|--------------------------|-------------|------------------------|
| 0239-896-37 | ZONE A | \$1,673.63 |
| 0239-896-38 | ZONE A | \$1,650.82 |
| 0239-896-39 | ZONE A | \$1,673.63 |
| 0239-896-40 | ZONE A | \$1,593.02 |
| 0239-896-41 | ZONE A | \$1,576.05 |
| 0239-896-42 | ZONE A | \$1,593.02 |
| 0239-896-43 | ZONE A | \$1,538.40 |
| 0239-896-44 | ZONE A | \$1,593.02 |
| 0239-896-45 | ZONE A | \$1,576.05 |
| 0239-896-46 | ZONE A | \$1,593.02 |

Total FY 2012-13 Special Tax Levy \$651,276.71

Total Number of Parcels Taxed 385

C:\Documents\IA1levy1213.rpt Page 9 of 9