

Annual Report 2022-23



Department of Public Works -Special Districts

County Service Area 120

San Bernardino Countywide Vision Statement

We envision a complete county that capitalizes on the diversity of its people, its geography, and its economy to create a broad range of choices for its residents in how they live, work, and play.

We envision a vibrant economy with a skilled workforce that attracts employers who seize the opportunities presented by the county's unique advantages and provide the jobs that create countywide prosperity.

We envision a sustainable system of high-quality education, community health, public safety, housing, retail, recreation, arts and culture, and infrastructure, in which development complements our natural resources and environment.

We envision a model community which is governed in an open and ethical manner, where great ideas are replicated and brought to scale, and all sectors work collaboratively to reach shared goals.

From our valleys, across our mountains, and into our deserts, we envision a county that is a destination for visitors and a home for anyone seeking a sense of community and the best life has to offer.

Our Mission

To provide management for conservation, preservation, and mitigation properties within County Service Area 120 by providing ongoing protection of the natural ecosystem and habitats, through stewardship and education.



Table of Contents

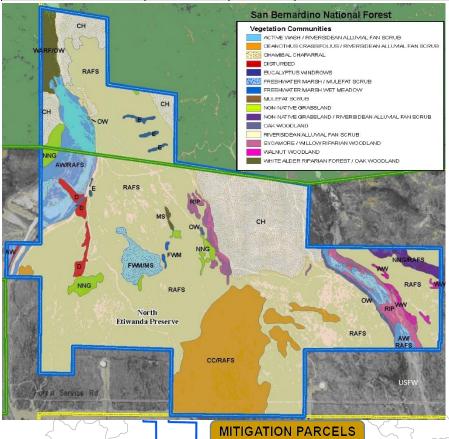
Mission Statement	
Table of Contents	
Introduction	III
Management	IV
Biology	V
Committed to Conservation	
Calling All Nature Enthusiasts and Scientists!	
Volunteerism	VI
A Little Help From Our Friends	
Looking to Get More Involved?	
Education	VII
A Typical Day as a Student at the NEP	
Bird Species Observed	
Financials	VIII
Maintaining the Checks and Balances	

Introduction

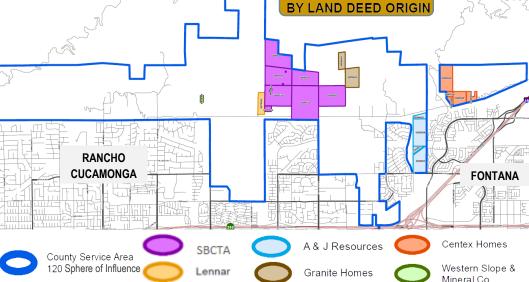
County Service Area 120 (CSA 120) spans a 9,557 acre sphere area at the base of the San Gabriel Mountains, located north of the cities of Rancho Cucamonga and Fontana. The Special Districts Division of San Bernardino County Public Works (SDD) is responsible for managing 18 conservation easements, encapsulating just over 1,200 acres. While each property is managed according to its individual mitigation requirement, the larger contiguous body of properties (SBCTA) created the North Etiwanda Preserve (NEP) in 1998. The NEP was formed to provide mitigation lands for the development of the 210 freeway, resulting in the conservation of 762 acres of habitat. In 2009, a centralized trail system and minor educational amenities were created to deter some of the damaging illegal activities occurring at the site, while fostering a stewardship ethic for the environment. Of the multiple mitigation properties managed by SDD, the NEP is the only area that warrants public access and visitorship.

The habitat composition of CSA 120 is primarily that of the highly endangered Riversidean Alluvial Fan Sage Scrub (RAFSS) with several sub-habitat areas (Chaparral, Freshwater Marsh, Riparian, Disturbed Grassland, etc.). This habitat is historically known to have been home to over 18 federally and state protected species such as the California Gnatcatcher, San Bernardino Merriam's Kangaroo Rat, Plummer's Mariposa Lily, Rufous-Crowned Sparrow, Parry's Spineflower, Mountain Yellow-Legged Tree Frog, etc.

Origin of Land Deeds	Acceptance	Total	Mitigation Conditions
		Acreage	
SBCTA	1998	762	RAFSS Protection
Lennar Comm.	2003	32.93	RAFSS Protection
A & J Resources	2004	172	Open Space (OS)
Granite Homes	2005	86.15	OS/ Habitat Preservation
Centex Homes	2005	149.3	OS/ Habitat Preservation
Western Slope &	2010	5	OS/ Habitat Preservation
Mineral Co.			







ANNUAL REPORT 2022-23

Management

Management Challenges	New Management Measure(s)	Noticeable Effect(s)
After-Hours	-Incidents are reported directly to the Sheriff.	-Increased Police Patrols in the area.
Trespassing	-Looking into potential security cameras at night.	-Growing conversation of local partnerships
	-Greater enforcement needed	and ways to manage enforcement.
	-Staff and Stewards actively work to educate persons	-Seen a significant decline in the number of
Dogs on Site	on site and through web portals.	dogs brought to the NEP. Volunteers once
	-A informational flyer of impact is given to owners	reported 5-7 dogs per visit, while records now
	and are asked to leave	indicate less than 1-2 per visit.
	-All photos are stored in a database and forwarded to	-Graffiti is often removed in a timely fashion
Graffiti	the Sheriff for enforcement.	-Impact currently remains steady, occurring
	-Removal often involves an incident report and	about once every 1-2 months.
	depending on the sensitivity of the area, low-impact	-Greater Enforcement Needed
	sand blasting may be administered.	
Illegal Plant	-Report occurrences to the Sheriff or Code	-Appears to be a growing enterprise. Hours
Harvesting	Enforcement	and avoidance tactics remain dynamic.
	-District staff and Stewards often educate harvesters	-Have issued 1 citation and 1 late hours arrest
	of the rules and will escort them to the authority	-Greater enforcement needed
	and/or will confiscate the plant material	
Invasive Species	-Active hand removal of invasive species by special	-Since the fire, invasive mustard and thistles
	groups, Stewards, and at cleanups	plague the site, but drought seems to be
	-Spread native seeds in fire restoration areas to	taking a toll, allowing natives to propagate.
	discourage non-native growth	
	-Staff and Stewards regularly patrol parking lot,	-Trash remains constant.
Littering	kiosks, and trail areas removing litter.	-Illegal dumping appears more common when
		dumpsters are on site for cleanups.
Vehicle Intrusion	-Post-fire revealed historic entry points. Active trail	-Intrusions appear to be minimal to non-
	maintenance and rock buildups were created to	existent.
	cease intrusions	



IV

Biology



View of the hiking trail at the Etiwanda Preserve in the morning

Calling All Nature Enthusiasts and Scientists!

Before the pandemic hit, the North Etiwanda Preserve was buzzing with the presence of college students, college professors, scientists, and nature enthusiasts who visited regularly to conduct ecological and biological studies. It was a hub of research and a sanctuary for biodiversity exploration. However, the pandemic brought a pause to these vital activities.

Now, it's time to rekindle that spirit of discovery and conservation. The North Etiwanda Preserve, with its rich and diverse ecosystem, asks you to return and continue the important work that helps us understand, protect, and preserve our natural heritage.

Committed to Conservation

The Inland Empire Resource Conservation District (IERCD)obtained a crucial permit from San Bernardino County in July of 2023 to initiate a vital project aimed at mitigating invasive plant species within the Etiwanda Preserve. The permit represents a step towards safeguarding the ecosystem of the preserve. The IERCD's efforts, combined with the county's endorsement, demonstrate a collective commitment to preserving the native flora and fauna of the Etiwanda Preserve. The IERCD will be working diligently to ensure that invasive species are effectively managed and the Preserve's biodiversity is preserved for generations to come.



Permits Issued

♦ Inland Empire Resource Conservation District (IERCD) - July 2023

-Mitigation of Invasive

Student Projects

None to report



<u>Volunteerism</u>

Now is the time to revive the spirit of volunteerism! The North Etiwanda Preserve extends a warm invitation to all nature enthusiasts and community members to return and continue the vital work of preserving and restoring our cherished natural sanctuary.

The Preserve is eager to welcome back volunteers with open arms. Whether you're an experienced volunteer or just beginning your journey in nature conservation, your dedication is invaluable.

Let's roll up our sleeves, rally the community, and get back to work cleaning, weeding, and restoring North Etiwanda Preserve to glory. If you're interested in volunteering or have any inquiries, please contact nep@specialdistricts.org or connect with the North Etiwanda Preserve management.

Together, we can revive North Etiwanda Preserve as a vibrant hub of volunteerism, where the community comes together to protect and restore this community gem.


A big thank you to our regular support groups!











Tri-Annual Cleanup Events

World Wetlands Day 1st Friday in February (2-2-2024)

Endangered Species Day 3rd Friday in May (5-17-2024)

Make a Difference Day Last Saturday in October (10-26-2024)



Volunteers and staff work together to restore trails following the Etiwanda Fire of 2014

Looking to Get More Involved?

Each week the Preserve is visited by thousands of people looking to get some fresh air, maybe even a little exercise, but ultimately develop a deeper with nature. District-certified Stewards work daily to support the beautification of the area, while educating visitors on the things that make the NEP unique. In addition to standard tasks, Stewards are encouraged to get involved in areas of the NEP that interest them most, such as: trail planning, photography, education programs, restoration, and so much more!

Think this might be something for you?

Join Us and Find Out!

Email us at: nep@specialdistricts.org



Education

A Typical Day as a Student at the NEP

Following a quick safety discussion from the NEP lead educator, students eagerly exit the bus as they are greeted by the spectacular vistas of the San Gabriel Mountains and the Inland Valley below. NEP educators divide students into three groups to begin interactive station work, which focuses on incorporating classroom learning objectives in a tactile way. Student groups are then cycled through three stations, which vary by grade level. Following station work, students are given either a scavenger hunt or plant journal to complete by identifying species discussed on the hike. NEP educators then guide students through the Preserve, discussing important topics and points of interest along the way to reinforce concepts presented both in the classroom and in pre-hike stations.



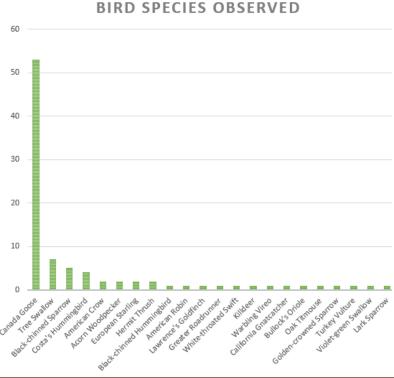


Educate ◆ Appreciate ◆ Nature



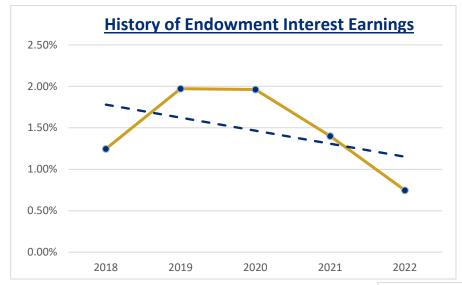
NEP educators lead 4th grade classes on a field trip at the Preserve.

2022-2023





Financial



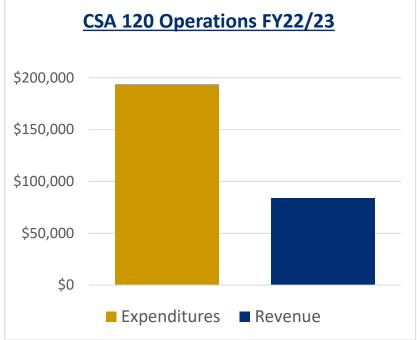
The graph to the left demonstrates the decline in endowment fund interest yields that has occurred since its inception. Interest earnings tend to follow societal economic trends, as earnings are generated as a result of safe investments managed by the County's Auditor-Controller Department. The generated from the endowment directly funds the management and administration of CSA 120. Low yielding years create an increased strain on the operating budget, resulting in heavier reliance on in-kind services to achieve management objectives. The district intends to apply for supplementary funding sources to bolster the endowment earnings in covering operating costs for the CSA 120 properties.

CSA 120 Endowment Interest Earnings		
2018	\$20,168	1.25%
2019	\$31,900	1.97%
2020	\$32,415	1.96%
2021	\$23,597	1.40%
2022	\$12,761	0.75%
Annual Average	\$24,168	1.47%

Maintaining the Checks and Balances

The long-term operation and maintenance requirements are dictated by the North Etiwanda Preserve Management Plan (MP). At the time of property acceptance, a corresponding endowment was provided to achieve conservation goals identified in the MP. The endowment maintains a minimum balance, which consists of the combined total of all mitigation accepted. The interest earnings re-directed into the operating budget for the Preserve.

Mitigation Property Share of Endowment Funds		
SBCTA	43.57%	
Centex Homes	23.23%	
A & J Resources	13.69%	
Granite Homes	13.42%	
Lennar	5.33%	
Western Slope & Mineral Company	0.78%	



The graph above demonstrates the actual revenues and expenditures for CSA 120. In-kind services were not quantified here due to the drop in volunteers since March of 2020. The amount of volunteer assistance provides economic relief on the district budget. Expenditures are high due to depreciation of land. In 2022, parking fees were introduced. Park Staff ensured that vehicles that park at the Preserve paid for a day-pass each day they parked in the parking lot. Parking fees are expected to bring approximately \$60K in fee revenue per year to the Preserve.

Expenditures	Revenues
 Administration/Staffing, Auditing, 	HCF Grant, Endowment
Brochures, County Counsel, HCF	Interest Earnings, In-Kind
Grant, LAFCO, Legal Notices, O&M/	Services, Parking Fees
Cleanups, Real Estate Services	Collected